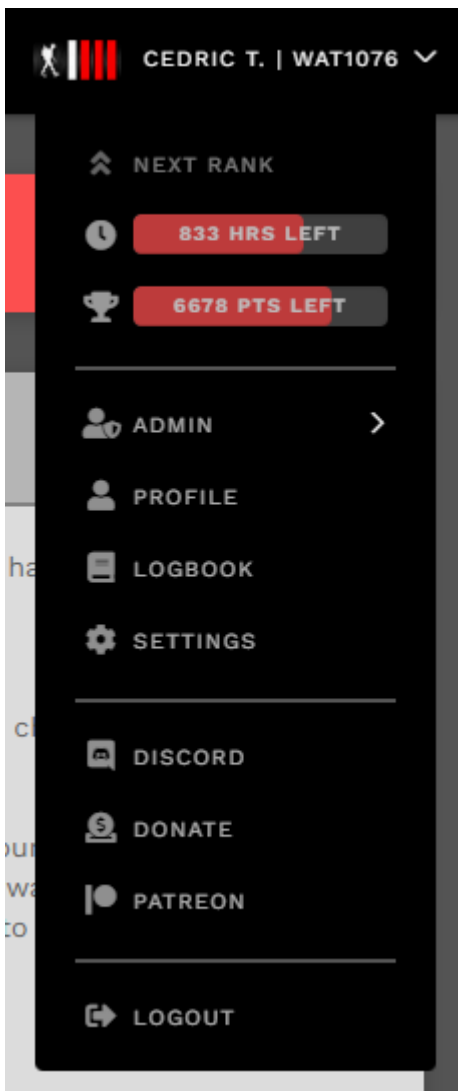



How to Become a Patreon

How to be a Patreon


If you wish to become a member of the Patreon program, you may do so by heading to the Patreon page on the CrewOps site under Profile - Patreon, or by clicking the hyperlink above.



In this page, you will find a **"Subscribe Here"** button at the bottom, along with **"Verify Subscription"** and **"Re-Sync"** buttons which will be discussed further down - this will bring you to the Patreon site where you can enter your payment details.

 [Subscribe Here!](#)

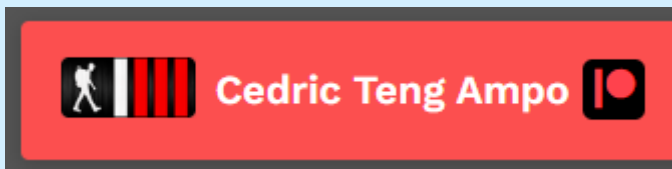
 [Verified Patreon!](#)

 [Re-Sync](#)

Important Notes

- The email address used in Patreon **must** be the same as your Walker email address, for the systems to interface.
- You may start and stop your subscription at any time - payments are valid for the calendar month in which you were charged.

*Once you have subscribed in the Patreon website - you **MUST** return to the [Patreon page in CrewOps](#) and click the "Verify Subscription" button to link your profile and ensure you get your benefits. You can check if you are properly verified with the presence of a Patreon symbol beside your name on your profile.*



To access the Patreon-only channel in Discord, you must be in our Discord when you verify. If you join the Discord after verifying your Patreon subscription, please click the "Re-Sync" button and you will be given the role.

Revision #2

Created 17 November 2024 15:59:58 by WAT100 Storm W.

Updated 17 November 2024 16:01:14 by WAT100 Storm W.